Aluminum Core PU (Yellow)



Wheel Features

SERIES


35A

| Tread Material: | PU | Core Material: | Cast Aluminum |
|-----------------|--------------|-----------------|---------------|
| Bearing: | Ball Bearing | Tread Hardness: | 95A±3 |
| Temperature: | -25°C~60°C | Running Speed: | 4km/h |

Note: Use beyond temperature range or beyond the recommended speed may shorten product life or even damage the product.

- 2 precision ball bearings, flexible rotation
- 💎 Cast polyurethane on aluminium core,oil resistant,wear resistant,high load capacity
- 🤣 Environmental protection,quiet,effectively protect the floor
- High temperature and humidity may shortened service life

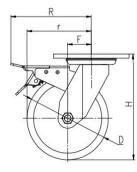


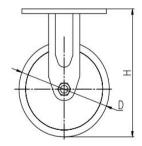


Bracket Features

- 🐼 Steel plate pressed and fully welded,firm and strong
- 🤣 Top plate and ball tracks are quenched to enhance strength and prolong service life
- Reinforced riveted,close gap,high structural strength
- 💎 Blue galvanized,ROHS/REACH passed,salt spray test over 72 hours
- ON/OFF pedals, stable braking effect, easy to operate
- 💎 Brake part is replaceable,convenient to maintain

| Parameter | 52 | \frown | П | | | r | R |
|------------|----------|------------|-------------|--------------|------------|---------------|---------------|
| (mm) | KG | (\circ) | [] | | \bigcirc | (T) | Ŧ |
| Wheel Size | Capacity | Wheel Dia. | Wheel Width | Total Height | Offset | Swivel Radius | Swivel Radius |
| 4" | 300 kg | 100 | 50 | 145 | 34 | 84 | 148 |
| 5" | 360 kg | 125 | 50 | 165 | 38 | 101 | 151 |
| 6" | 440 kg | 150 | 50 | 190 | 44 | 119 | 154 |
| 8" | 460 kg | 200 | 50 | 240 | 54 | 154 | 173 |





[English]

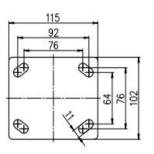
Aluminum Core PU (Yellow)

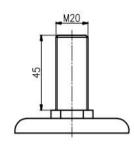


Mounting Drawing

系列 SERIES

35A





| Product ID | | U | | | T | |
|-------------------|--------------|-------------|--------------|------------|------------|--|
| Product Images | | | | | | |
| Wheel Size | Plate swivel | Plate fixed | Plate swivel | Threaded | Threaded | |
| 4" | 35A60-1428 | 35A62-1428 | 35A61-1428 | 35A95-1428 | 35A96-1428 | |
| 5" | 35A63-1429 | 35A65-1429 | 35A64-1429 | 35A97-1429 | 35A94-1429 | |
| 6" | 35A66-1430 | 35A68-1430 | 35A67-1430 | 35A93-1430 | 35A98-1430 | |
| 8" | 35A69-1431 | 35A71-1431 | 35A70-1431 | 35A99-1431 | 35AA1-1431 | |

Product Details


ON/OFF brake is easy to operate. Brake components can be replaced with screw connecting.



Grease nipple is convenient for maintenance. Fancy riveted structure with gap tightly.

Aluminum core wheel , Concave-convex design makes the wheel durable and lightweight.





Comparison after 10000times Rotational test.

Quenched Ball Track has slight abrasion.

Non-quenched Ball Track' s abrasion and gap clearly.

